



# **Specifications**

Electrical Ratings	See Contract Options
Electrical Life	100,000 cycles typical
Contact Resistance	<50mΩ initial @ 2-4VDC, 100mA
Dielectric Strength	2000Vrms min
Insulation Resistance	>100MΩ min

Operating Force	2 Pole: 350 ± 100gF, 200 ± 100gF
	4 Pole: 450 ± 100gF, 400 ± 100gF
	6 Pole: 550 ± 100gF, 450 ± 100gF
	8~10 Pole: 650 ± 150gF
Operating Temperature	-20°C to 70°C
Storage Temperature	-40°C to 85°C

### Materials

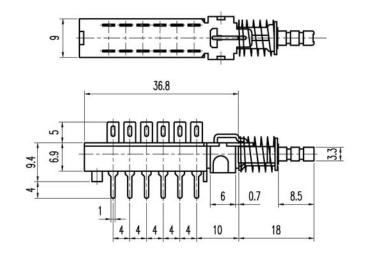
Actuator	POM
Housing	PC
Terminal Base	Phenolic
Contacts	Phosphor Bronze, Silver or Gold-Nickel Plated
Terminals	Brass, Silver or Gold-Nickel Plated
Chassis	Steel
Spring	Steel
Latching Pin	Steel

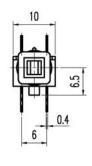
# **Ordering Information**

1. Series	DL	4	S	N	F	В	Q	C13_
DL								
DL2LAQ/4L	- switch part nu AQ (soft touc	mbers are: ch = DL2SLAQ/4SLAQ) ch = DL2SLAQ/6SLAQ)						
3. Actuation For None = Star S = Soft Tou	ndard Force							
4. Switch Fund N = Non-late L = Latching	ching							
5. Terminal Op A, F, E, C, C								
6. Mounting Options Blank = No Chassis (standard) B = Mounting Chassis, single stage, 3.2mm dia mounting holes C = Mounting Chassis, single stage, M3x0.5 threaded mounting holes **Multi-Stage switch assembly part numbers assigned at factory								
7. Contact Ma Q = Silver R = Gold	terial							
6. Caps	Con	C14	C10	C27	Cap Colors			
Blank = No C11 C12 C13	Сар	C14 C15 C16 C18	C19 C20 C22 C26	C27 C28	**See Cap (			



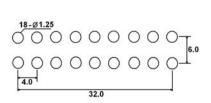
### **Dimensions**



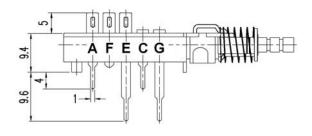


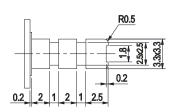
# PC Layout

Number of	"L"	"L" "P"		
Poles	mm		mm	
2	24.8	6	8	
4	36.8	12	16	
6	48.8	18	24	
8	60.8	24	32	
10	72.8	30	40	
16	108.8	48	64	

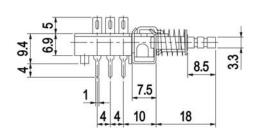


# **Terminal Options and Actuator Detail**

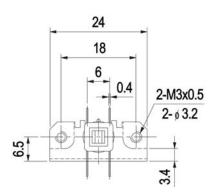




# **Mounting Options**



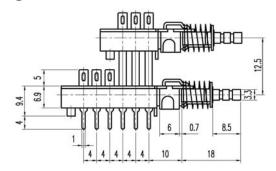
B = 3.2mm mouting holes



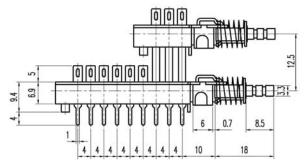
C = M3x0.5 mounting holes



# Stacking Switches



DL2LAQ/4LAQ (soft touch = DL2SLAQ/4SLAQ)




DL2LAQ/6LAQ (soft touch = DL2SLAQ/6SLAQ)

## **Contact Options**

De	esignator	Contact Material	Terminal Material	Electrical Ratings		
Q		Silver Plating	Silver Plating	500mA @ 120VAC, 1A @ 28VDC		
R		Gold over Nickel Plating	Gold over Nickel Plating	0.4VA max @ 20VAC or VDC max		

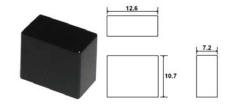
## **Cap Options**



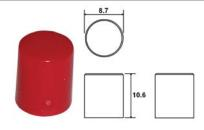
**C11**\_
1 = White, 2 = Black, 3 = Red, 9 = Light Gray



1 = White, 2 = Black, 3 = Red, 9 = Light Gray Contact Factory for other available colors

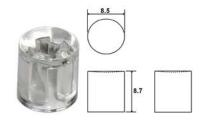


C13\_1 = White, 2 = Black, 3 = Red, 9 = Light GrayContact Factory for other available colors




Contact Factory for other available colors

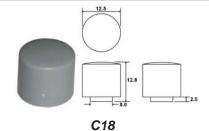
C14\_1 = White, 2 = Black, 3 = Red, 9 = Light GrayContact Factory for other available colors



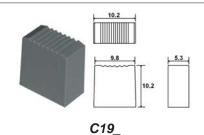
C15\_
2 = Black, 0 = Clear
Contact Factory for other available colors



C16\_
1 = White, 2 = Black, 3 = Red, 7 = Blue
Contact Factory for other available colors



1 = White, 2 = Black, 9 = Light Gray Contact Factory for other available colors



1 = White, 2 = Black, 3 = Red, 8 = Dark Gray Contact Factory for other available colors



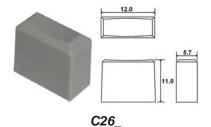
## **Cap Options**



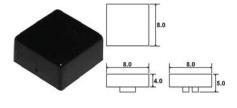
Housing Color: 2 = Black, 9 = Light Gray Indicator Color: 1 = White, 4 = Yellow, 5 = Green, 7 = Blue Contact Factory for other available colors



2 = Black, 8 = Dark Gray, 9 = Light Gray Contact Factory for other available colors



1 = White, 2 = Black, 3 = Red, 9 = Light Gray Contact Factory for other available colors



C27\_ 1 = White, 2 = Black, 3 = Red, 9 = Light Gray Contact Factory for other available colors

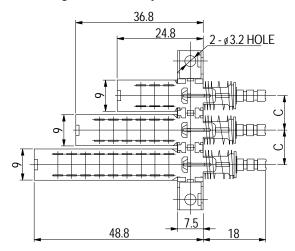


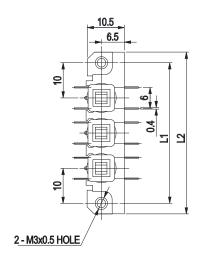
C28\_ 1 = White, 2 = Black, 3 = Red Contact Factory for other available colors



# Multi-Stage Chassis

Part Numbers assigned at the factory





# **Bracket Length & Mounting Pitch**

	Number of Positions											
Pitch (C)	1		2		3		4		5		6	
(0)	L1	L2	L1	L2	L1	L2	L1	L2	L1	L2	L1	L2
10mm	18	24	30	36	40	46	50	56	60	66	70	76
12.5mm			32.5	38.5	45	51	57.5	63.5	70	76	82.5	88.5
15mm			35	41	50	56	65	71	80	86	95	101
17.5mm			37.5	43.5	55	61	72.5	78.5	90	96	107.5	113.5
20mm			40	46	60	66	80	86	100	106	120	126
25mm			45	51	70	76	95	101	120	126	145	151
30mm			50	56	80	86	110	116	140	146	170	176